



Dealer's Name & Address

Peace of mind



• Unlimited km Warranty*
• Road Side Assistance (RSA)







Hyundai Cl!cktoBuy

Shield of Trust Super
Maintenance Package*

T Extended Warranty^

3 Years Bluelink subscription



Hyundai **Mobility Membership**

Some of the equipment illustrated or described in this leaflet may not be supplied as standard equipment and may be available at extra cost. • Hyundai Motor India reserves the right to change specifications, schemes and equipment without prior notice. • Functionality of Bluelink depends on adequate power supply and uninterrupted network connectivity to infotainment system. The Bluelink system is designed in such a way that it makes vehicle theft difficult if its circuit and battery connection is uninterrupted • Hyundai Motor India recommends you to avoid using backcovers for mobiles while charging your phone on the wireless charger. • Segment is defined by comparable SUVs whose length lies between 4 405-4 630 mm, width between 1818 -1969 mm, petrol engine capacity from 1368 -1999 cc & diesel engine capacity from 1956-1997 cc. Hyundai SmartSense, the Advanced Driver Assistance System is not a substitute for safe and attentive driving. Its effectiveness depends on various factors. Availability of Hyundai SmartSense Features may differ by variants • Alexa Amazon Echo device is not a standard car/ accessory & customer needs to purchase from third party. Actual Echo device may differ from the one shown. Hyundai Bluelink Amazon skill only works in India and can be interacted in English & Hindi. Alexá Skill functions only in select Hýundai car(s) and depends on your device compatibility, software and availability of network and device internet. • ^Upto 7 years extended warranty is applicable only for petrol variants. • **The all-new Hyundai TUCSON (Petrol) has lowest average yearly periodic maintenance service cost of ₹2 349 for 5 years in Delhi, Source; Cardekho.com, • Complimentary maintenance includes free labour and consumables. • The colour plates shown may vary slightly from the actual colours due to the limitations of the printing process. Please consult your dealer for full information and availability on colours and trim. ^^Smart mode is applicable only for Diesel trims. *Terms & conditions apply.




please consult your Hyundai dealer.

Plot C-11, City Centre, Sector-29, Gurugram (Haryana) - 122 001 Visit us at www.hyundai.co.in or call us at 1800-11-4645 (Toll Free) 098-7356-4645.

Parametric, progressive design.

The all-new Hyundai TUCSON is a revolution in design. Sophisticated and progressive, it's the SUV taking modern aesthetics to the next level. Truly, the cutting-edge SUV design with futuristic technology.




Sensuous Sportiness.

"We didn't want to create just another SUV We wanted to Create Something ICONIC"

Hyundai Motor Company Design Team







Flawless, timeless, captivating design.

The all-new Hyundai TUCSON is designed to invoke awe. Its 3D dark chrome parametric front grille and jewel-like surfaces are a reflection of futuristic design. The parametric hidden LED daytime running lights ensure it stands out wherever it goes.



R18 (D=462 mm) Diamond cut alloy wheels




Connecting LED tail lamps



Dark chrome parametric front grille with parametric hidden LED DRLs, LED MFR headlamps & positioning lamps



Panoramic suproof



Exquisite in every way.

Step into the all-new Hyundai TUCSON and experience sheer luxury. The driver side houses a 26.03 cm (10.25") floating type digital cluster which builds on the SUVs advanced and modern design characteristics. Hit the right spot in your driving position with 10-way power adjustable ventilated & heated driver seat with memory function. The epitome of comfort, the embodiment of elegance.



Multi air mode



10-way power adjustable driver seat with lumbar support & memory function



26.03 cm (10.25") Floating type digital cluster



Front ventilated & heated seats

Other features: Premium leather# upholstery | Door pocket lighting (1st in segment) | 8-way power adjustable passenger seat 64 colour ambient lighting (Best in segment) | Dual zone FATC with auto defogger

Longest wheelbase in the segment: Superior legroom and kneeroom

Passengers ride first-class.

Travel in first-class comfort on every ride. Lounge comfortably in the 2nd row seats with reclining function. Need more space? Simply use the passenger seat walk-in device to make more legroom.



Passenger seat walk-in device



2nd row seat folding - boot lever



Hands free smart power tail gate with height adjustment

Other features: 2nd row seats with reclining function



Leading-edge technology.

Connections go beyond in the all-new Hyundai TUCSON. The 26.03 cm (10.25") HD audio video navigation system will always get an encore. The home to car (H2C) with Alexa allows you to stay connected with your car from home, while 60+ Bluelink connected features ensure you're connected with the world while on the move.





Embedded voice commands



Bose premium sound 8 speaker system



26.03 cm (10.25") HD audio video navigation system



10 Regional languages infotainment




Ambient sounds of nature

Other features: Over-the-air update (infotainment system & map) | Smartwatch connectivity



Hyundai SmartSense Bestin segment

Advanced Driver Assistance System (ADAS) uses automated sensing technology with radars, sensors and cameras to detect obstacles on the road & respond with countermeasures for impact avoidance. Thus offering comprehensive protection on the road. The all-new Hyundai TUCSON comes with cutting-edge autonomous level 2 ADAS system for a smart & intuitive driving experience.



Lane keeping assist (LKA)
Safe exit warning (SEW)
Rear cross traffic collision avoidance assist (RCCA)
Surround view monitor (SVM)
Forward collision avoidance assist - junction turning (FCA-JT)
Leading vehicle departure alert (LVDA)
Lane departure warning (LDW)
Blind-spot collision warning (BCW)



The confidence of 60+ safety features

The all-new Hyundai TUCSON is loaded with advanced tech that ensures a better driving experience and a range of features to ensure your safety.









Vehicle stability management (VSM)



Electronic stability control (ESC)



Electric parking brake & front parking sensors



TPMS (Highline



Hill-start assist control (HAC)


Other features: Downhill brake control | Rain sensing wipers | Parking assist (Front & rear parking sensors) Rear camera with dynamic guidelines | Child seat anchor (ISOFIX)

A supreme performance.

The all-new Hyundai TUCSON is ready for everything. HTRAC empowers you to take on challenging roads while different modes ensure all your journeys go smooth.

Multi terrain modes

Nu 2.0 l petrol engine Max power 114.7 kW (156 PS) / 6 200 r/min Max torque 192 Nm (19.6 kgm) / 4 500 r/min



Modes:

the road less taken. HTRAC continuously analyzes your speed and road conditions. It automatically optimizes torque distribution among the four wheels and will apply the brakes, if necessary, to ensure maximum traction and directional stability.

Multi terrain modes: With a quick flick of the switch, you can adjust the powertrain to suit challenging road and weather conditions: SNOW, MUD and SAND settings ensure you are getting maximum traction when the going gets really rough.

Drive mode select: With Drive mode, you get to pick the style suits you best: NORMAL is for relaxed everyday driving while ECO gives you optimal fuel efficiency. SPORT is for quicker acceleration, and SMART selects the proper driving mode amongst ECO, SPORT and NORMAL by judging the driver's driving habits.

Drive mode select themes:

R 2.0 I diesel engine

Max power 137 kW (186 PS) / 4 000 r/min (Best in segment)

Max torque **416** Nm (42.42 kgm)

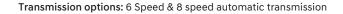















Exterior colours









Dual tone options





Peace of mind











Superior tones of premium interiors







*T&C apply.

Key features

Engine & trim plan Nu 2.0 petrol R 2.0 diesel Exterior Dark chrome parametri	6 speed automatic transmission 8 speed automatic transmission	· ·	• • 4WD
R 2.0 diesel	8 speed automatic transmission		
Exterior		-	
		-	4WD
			=
Dark chrome parametri			
		S	S
	Parametric hidden LED DRLs & positioning lamps	S	S
Signature lighting	LED MFR headlamps	S	S
	LED static bending lamps	S	S
01:1.1.46	Connecting LED tail lamps	S	S
Skid plates (front and rear)		S	S
Bumper chrome moulding (front & rear)		S	S
Roof rails		S	S
Rear spoiler with LED high mount stop lamp Door frame molding - Satin finish		S S	S
			-
R18 (D=462 mm) Diamond cut alloy wheels		S	S
Rear fog lamps		S	S
Shark fin antenna		S	S
Interior	A constitution of the state of		
	nt grey dual tone interiors	S	S
64 colour ambient light		S	S
Glossy black centre fas		S	S
Integrated silver accen		S	S
Premium inserts on cra		S	S
26.03 cm (10.25") floati	ng type digital cluster	S	S
Leather** upholstery		S	S
Leather** pack	Steering wheel	S	S
	Transmission knob	S	S
	Door & console armrest	S	S
Door scuff plates - deluxe		S	S
Comfort & convenienc	e		
Voice enabled smart pa	anoramic sunroof	S	S
Electric parking brake		S	S
	Dual zone FATC with auto defogger	S	S
Air conditioning	Rear AC vent	S	S
	Multi air mode	S	S
10-way power adjustable driver seat with lumbar support		S	S
8-way power adjustable	e passenger seat	-	S
Passenger seat walk-in	device	-	S
Hands free smart powe	r tail gate with height adjustment	-	S
Driver power seat mem	nory function	-	S
Front ventilated & heat	ed seats	-	S
Wireless phone charge	r	S	S
Auto dimming IRVM		S	S
Smart key with push bu	itton start	S	S
Remote engine start wi		S	S
	rically adjustable & foldable	S	S
Door pocket lighting		S	S
Luggage screen		S	S
Automatic headlamps		S	S
Cruise control		S	S
60:40 split folding rear seat		S	S
2 nd row seat with reclining function		S	S
2 nd row seat folding - Boot lever		S	S
Tilt and telescopic steering		S	S
Front console armrest with storage		S	S
		•	
Rear centre armrest with cup holders Extendable sunvisor with vanity mirror illumination		S	S
		S	S
Front and rear name			S
	Front power windows auto up/down & safety		
		S	S
Front power windows a Height adjustable front	and rear seat headrests		_
Front power windows a Height adjustable front LED map lamp	and rear seat headrests	S	S
Front power windows a Height adjustable front LED map lamp Concealed rear wiper w	and rear seat headrests	s s	S
Front power windows a Height adjustable front LED map lamp Concealed rear wiper w Motor driven power ste	and rear seat headrests vith washer vering	\$ \$ \$	S S
Front power windows a Height adjustable front LED map lamp Concealed rear wiper w	and rear seat headrests vith washer vering	s s	S

Variant		Platinum	Signature
Infotainment and conr	nectivity		
26.03 cm (10.25") HD a	udio video navigation system	S	S
Steering mounted audio, bluetooth controls		S	S
Hyundai Bluelink connected car technology		S	S
Over-the-air update (infotainment system & map)		S	S
Bluelink integrated smartwatch app		S	S
Smartphone	Apple CarPlay	S	S
connectivity	Android Auto	S	S
	Front & rear door speakers	S	S
Bose premium sound	Front central speaker	S	S
8 speaker system	Front tweeters	S	S
, ,	Sub-woofer	S	S
	Amplifier	S	S
Voice recognition		S	S
Bluetooth		S	S
USB connectivity		S	S
Safety technology			
	Forward collision warning (FCW)	-	S
	Forward collision - avoidance assist - Car (FCA-Car)	-	S
	Forward collision - avoidance assist -		
	Pedestrian (FCA-Ped)		S
	Forward collision - avoidance assist - Cycle (FCA-Cyl)	-	S
	Forward collision - avoidance assist -		
	Junction turning (FCA-JT)		S
	Blind-spot collision warning (BCW)		S
	Blind-spot collision - avoidance assist (BCA)		S
Hyundai SmartSense	Lane keeping assist (LKA)	-	S
(Advanced driver	Lane departure warning (LDW)	-	S
assistance system)	Driver attention warning (DAW)		S
assistance system,	Blind-spot view monitor (BVM)	S	S
	Safe exit warning (SEW)		S
	Smart cruise control with stop & go (SCC w/ S&G)		S
	Lane following assist (LFA)		S
	High beam assist (HBA)		S
	Leading vehicle departure alert (LVDA)		S
	Rear cross - traffic collision warning (RCCW)		S
	Rear cross - traffic collision - avoidance assist (RCCA)		S
	Surround view monitor (SVM)	S	S
Safety	Surround view monitor (SVM)	3	3
Salety	Driver & passenger	S	S
6 Airbags	Side & curtain	S	S
ABS with EBD	Side di cuitani	S	S
	trol (ESC)	S S	S S
Electronic stability con		S	S
Vehicle stability manag			
Hill-start assist control (HAC)		S S	S
Downhill brake control (DBC)			_
Tyre pressure monitoring system (TPMS) [Highline]		S	S
Rain sensing wipers		S	S
Electronic shift lock system		S	S
Child seat anchor - ISOFIX		S	S
Front parking sensors		S	S
Rear parking sensors		S	S
Rear camera with dynamic guidelines		S	S
Seatbelt reminder (all seats)		S	S
Front seat belt pretensioners		S	S
Engine immobilizer		S	S
Height adjustable front	S	S	
Dual horn	S	S	
Speed sensing auto do	or lock	S	S
Ride & handling			
	o, Normal, Sport, ^^Smart	S	S
4WD lock mode		-	S#
Multi Annaia annaia (Canaus Multi Canad)			C#

Technical specifications

	Nu 2.0 petrol	R 2.0 diesel		
Dimensions				
Overall length (mm)	4 630			
Overall width (mm)	1 865			
Overall height (mm)	1665*			
Wheelbase (mm)	2 755			
Fuel tank capacity (I)	54			
Engine				
Configuration	4 Cylinder	4 Cylinder		
Displacement (cm³)	1999	1 997		
Fuel system	Multi point, indirect injection	Common rail direct injection		
Max. power	114.7 kW (156 PS) @ 6 200 r/min	137 kW (186 PS) @ 4 000 r/min		
Max. torque	192 Nm (19.58 kgm) @ 4 500 r/min	416 Nm (42.42 kgm) @ 2 000~2 750 r/min		
Transmission type	6-speed AT	8-speed AT		
Suspension				
Front	McPherson strut			
Rear	Multi-link with coil spring			
Shock absorber	Gas type			
Brakes				
Front	Disc			
Rear	Disc			
Tyre				
Tyre spec (main)	235/60 R18 (D=462 mm) Diamond cut alloy			
Tyre spec (spare)	235/60 R18 (D=462 mm) Diamond cut alloy	T135/90 D17 (D=436.6 mm) Steel wheel		

Dimensions





